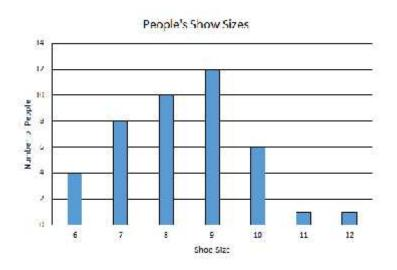
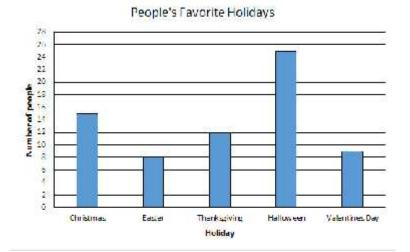
Interpreting Bar Graphs Practice

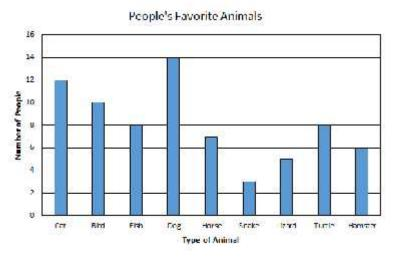


- 1. What shoe size has the most number of people?
- 2. Which shoe size has the least number of people?
- 3. How many people participated in this survey according to the chart?



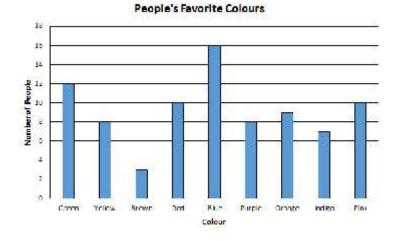
- 1. According to the chart, what is the most popular holiday?
- 2. How many people were involved in this survey?

Interpreting Bar Graphs Practice



r	-
	1
	1

- 1. What is the total number of people who voted in this study?
- 2. Which two animals have the same number of likes?



L	1

- 1. How many people participated in this survey?
- 2. Which two colours received the same number of votes?
- 3. What is the vote range in this data set?